

Release Press

18 December 2017

### Services Sector Price Index (SSPI). Base 2010 Third quarter 2017. Provisional data

# Telecommunications prices register an annual rate of -4.0% in the third quarter, one and a half points higher than in the second quarter

Advertising annual rate decreases more than nine points standing at -4.9%

#### Annual evolution of prices in services

In the third quarter of 2017, nine out of the 15 activities in the services sector for which price indices are calculated experienced an annual rate increase, whereas the remaining six activities recorded a decrease.

Among the activities whose prices registered the highest increases in the annual rate, worth noting were:

• *Telecommunications*, whose annual rate increased by one and a half percentage points, up to -4.0%, due to the increase in its prices this quarter, compared to the decrease registered in 2016.

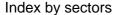
On the other hand, the activities with the greatest decreases in their annual variation were:

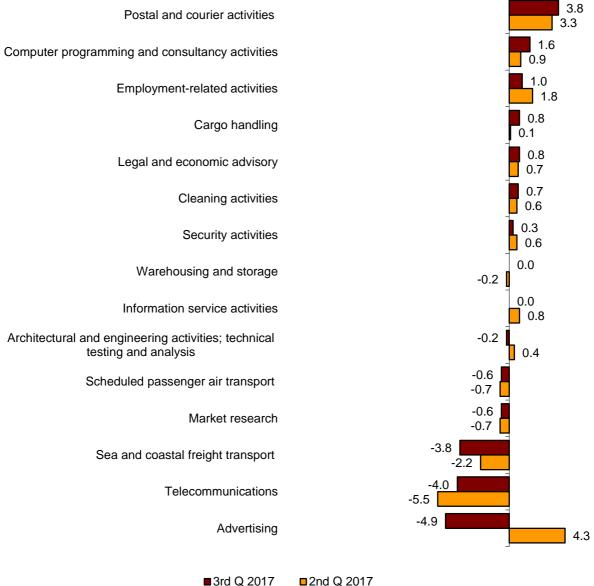
• *Advertising*, with a variation of **-4.9%**, more than nine points lower than in the second quarter. This was a consequence of the decrease in its prices this quarter, higher than the same quarter of the previous year.

• Sea and coastal freight transport, whose variation rate decreased more than one and a half percentage points standing at -3.8%. This was due to the fact that its prices decreased in this quarter more than they did in the third quarter of 2016.

## Press Release Instituto Nacional de Estadística

### Annual rates of the SSPI, base 2010





■ 3rd Q 2017

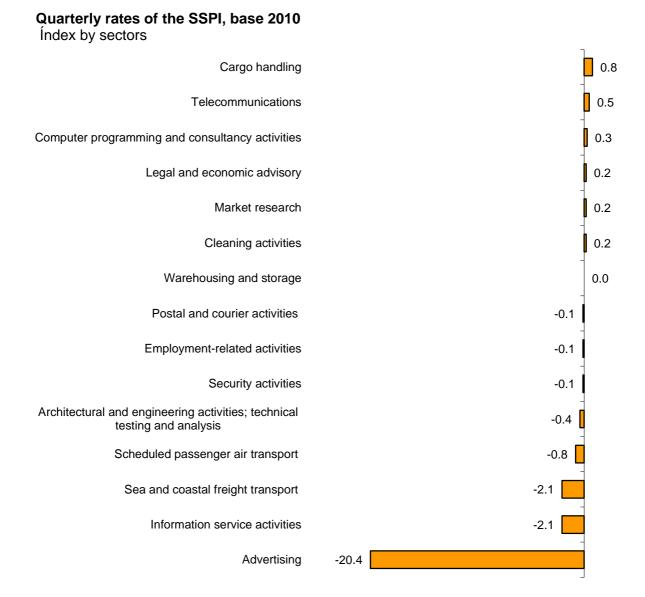
• Instituto Nacional de Estadística

#### Quarterly evolution of the prices of services

Press Release

The greatest price increases in the third quarter of 2017 as compared with the second quarter were registered in *Cargo handling* (0.8%), *Telecommunications* (0.5%) and *Programming, consultancy and other activities relating to IT* (0.3%).

In turn, the greatest decreases in prices compared to the previous quarter were registered in *Advertising* (-20.4%), *Information services* (-2.1%) and *Sea and coastal freight water transport* (-2.1%).



## Services Sector Price Indices. Base 2010 Third quarter of 2017

Provisional data

## 1. National indices by sector

	Index	% Variation		
		Over the	Year	All over the
		previous quarter	to date	year
1. Sea and coastal freight water transport	97.1	-2.1	-3.2	-3.8
2. Scheduled passenger air transport	110.0	-0.8	-0.5	-0.6
<ol><li>Warehousing and storage</li></ol>	97.2	0.0	0.2	0.0
4. Cargo handling	106.3	0.8	0.9	0.8
5. Postal and courier activities	106.8	-0.1	3.5	3.8
6. Telecommunications	61.0	0.5	-1.5	-4.0
7. Computer programming and consultancy				
activities	105.4	0.3	1.3	1.6
8. Information service activities	95.9	-2.1	-2.0	0.0
9. Legal and economic advisory	101.1	0.2	0.6	0.8
10. Architectural and engineering activities;				
technical testing and analysis	101.3	-0.4	0.0	-0.2
11. Advertising	75.9	-20.4	-21.2	-4.9
12. Market research	103.1	0.2	-0.3	-0.6
13. Employment-related activities	107.1	-0.1	1.1	1.0
14. Security activities	101.2	-0.1	0.3	0.3
15. Cleaning activities	100.0	0.2	0.6	0.7

 For further information see INEbase-www.ine.es/en/
 All press releases at: www.ine.es/en/prensa/prensa\_en.htm

 Press office: Telephone numbers: 91 583 93 63 / 94 08 - Fax: 91 583 90 87 - gprensa@ine.es

 Information Area: Telephone number: 91 583 91 00 - Fax: 91 583 91 58 - www.ine.es/infoine/?L=1