The Danish Experience of Revising the Weight

10 May 2012





- The revision of the model
- Consequences and effects
- Lessons learned





The world is changing - the explanatory power of the background information changes.

- New possibilities to use the registers
- A detailed model needs regular review





Precision Less risk for errors Documentation -> more transparency

- However we risk breaks in time series



Changes to the model

2007 model	2011 model
Sex*Age*Region	Sex*Age*Region
Duration of net register unemployment in last quarter	Duration of net register unemployment in last quarter
Moved or not	Moved or not
Socioeconomic group (SOCIO)	Socioeconomic group (SOCSTIL)
Origin (IETYPE)	Origin (STATKOD)
Gross annual income	Gross annual income
Educational level	Educational level*Age
-	Number of children in household





- Main challenge research protection
- Solution: Use the date for last removal to correct the effect in the population
- Great explanatory power currently maybe not so in the future
- -> the LFS is now prepared for future updates of the weighting model





Age is a relative concept = problematic variable

Previously no unambiguous definition

In the new weighting process defined in two (and just two) ways

For extraction and weighting: last day in the quarter before the reference quarter

For publication: last day in ref.week -> same as Eurostat's definition





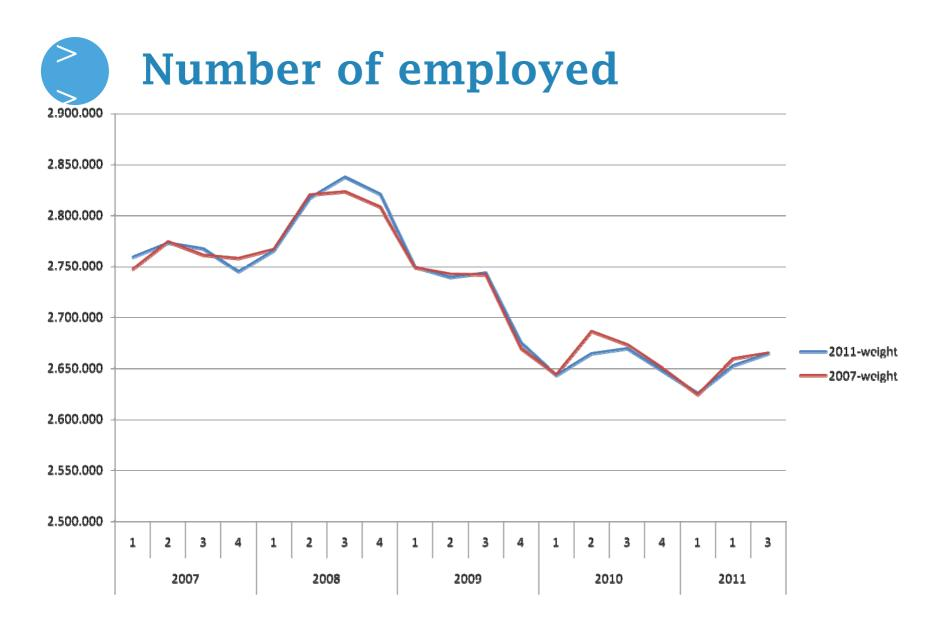
Slight fall in labour force overall

More or less unchanged employment, though a rise in full time employment

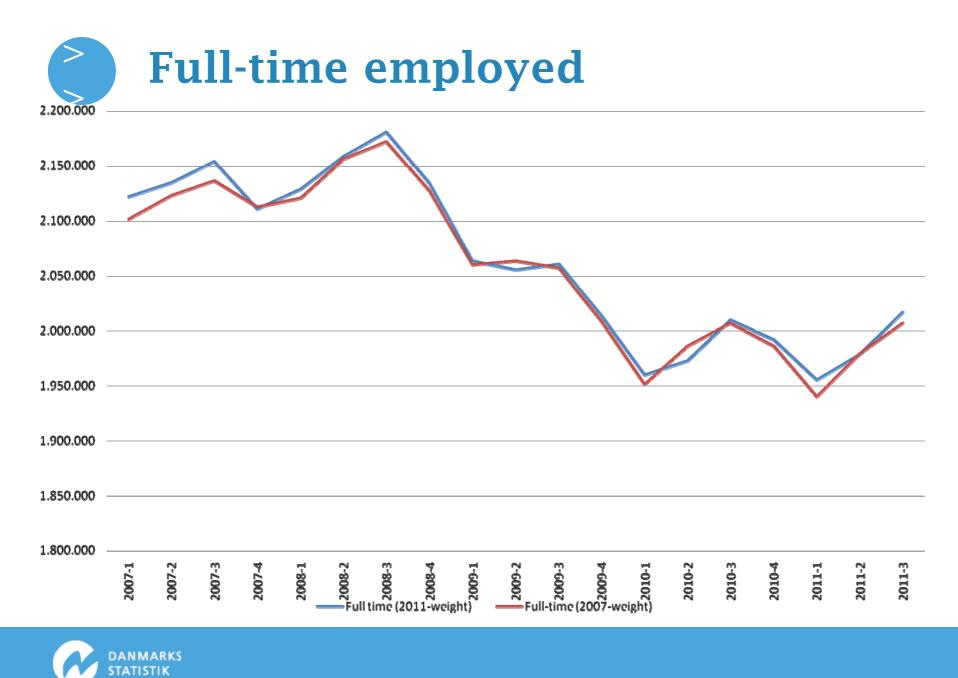
Slightly lower unemployment – no special or systematic effects on subgroups

Main changes outside the labour force

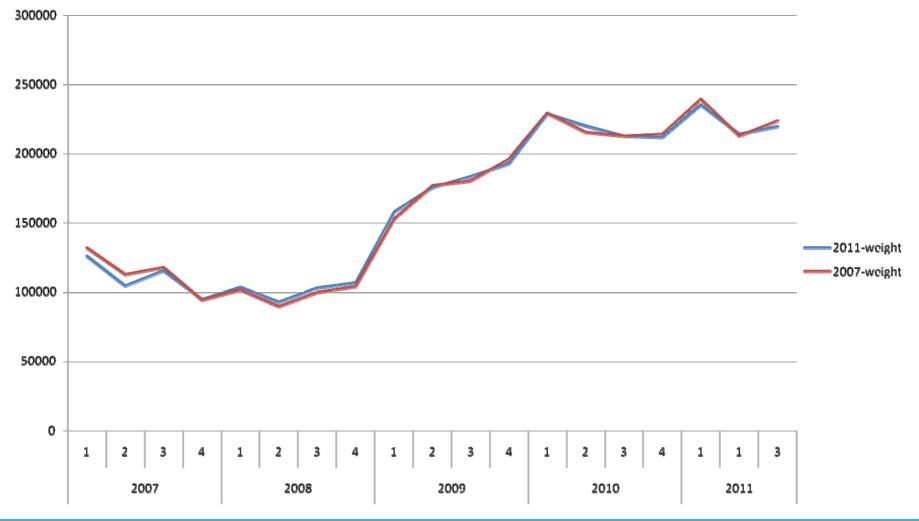






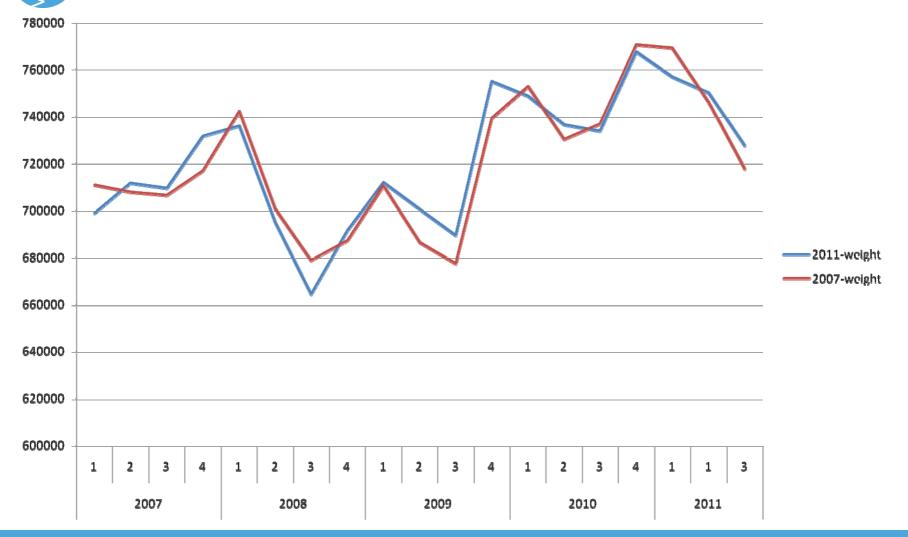






DANMARKS STATISTIK

Outside the Labour Force



DANMARKS STATISTIK

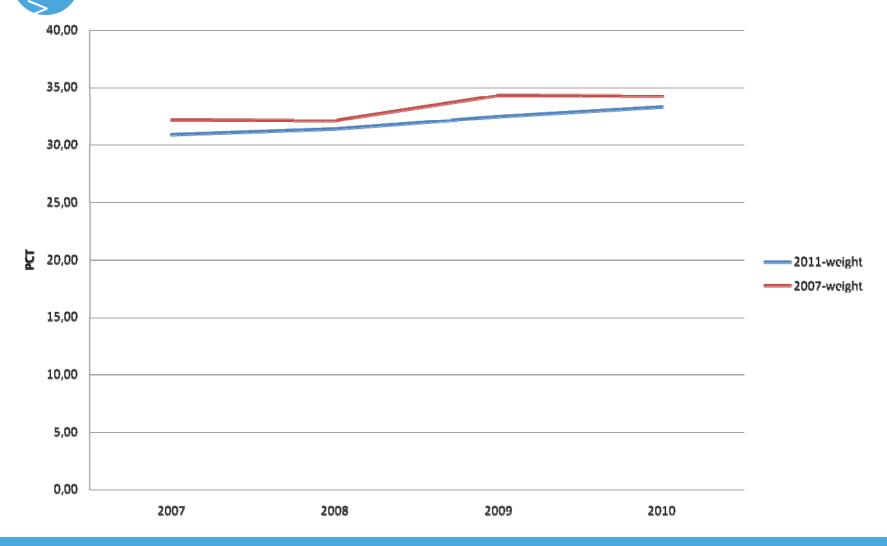


Overall level of education (share of population with tertiary education) a little lower

Large drop in educational level for persons aged 30-34 -> much closer to the level in the register

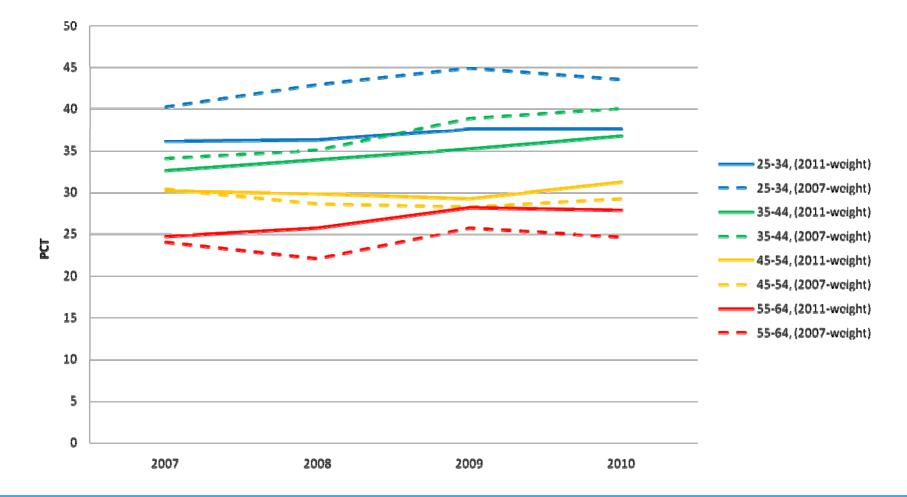


Share with tertiary education 25-64 years













General revision of the LFS stat bank Moving breaks in EU-variables back to 2007 Revising external publications





- Main series qualify for analysis over the entire period (1995/6-2012)
- Relation between unemployment and registered unemployment, employment and NR employment has changed over time -> *this is not affected by the new weighting*
- Break in some subgroups, most central among registered unemployed in the LFS
- General warning: Tread carefully when analysing across 2006/2007.





Communication with the users -> little work afterwards

Documentation central -> reference documents widely circulated - available on homepage



Thank you for your attention!

Questions?



