

7th Workshop on Labour Force Survey Methodology

Calculating the eligibility rate of sampling units with unknown eligibility

Rita Lima

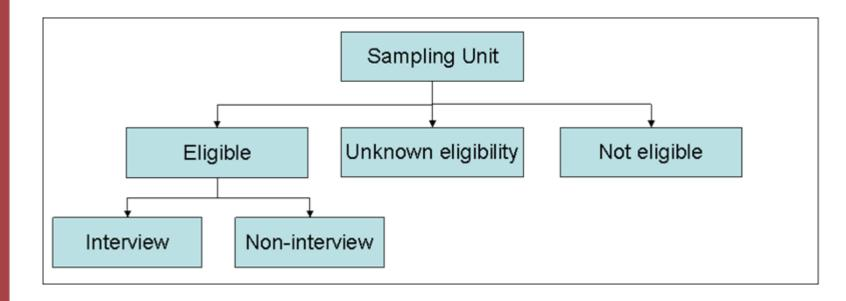
Rita Ranaldi

lima@istat.it

ranaldi@istat.it

Italian National Statistical Institute

Classification of units according to eligibility



A core issue is the **definition of "eligible unit"** as it affects the calculation of response rate



Definition of "eligible unit" in the IT LFS

A unit is eligible:

- if the name corresponds to the selected household and
- if it is a private household having usual residence in the municipality

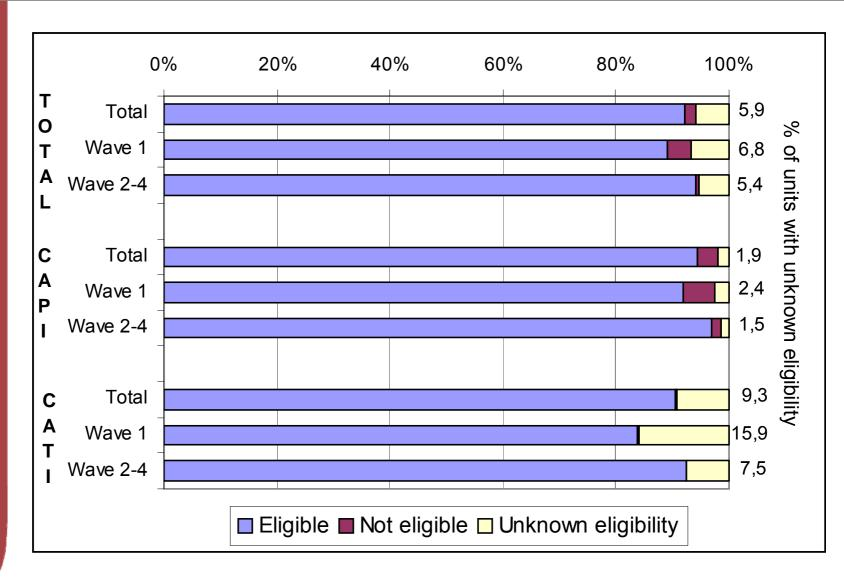
The **eligibility** is **unknown** when it is not possible to collect sufficient information for a proper classification, e.g.

- no contact made during fieldwork period
- no one at home and no other information available (CAPI)
- unreachable due to wrong telephone number (CATI)



Units according to eligibility (shares)

IT LFS, by survey mode and wave - 1st quarter 2011





Response rate

- one of the most important **quality indicators** for the social sample surveys
- used between surveys, years and countries to
 compare survey quality

$$RR = \frac{EI}{EI + EN + \alpha \cdot UN} \times 100$$

where:

El Number of eligible interviews

EN Number of eligible non-interviews

UN Number of units with unknown eligibility

α Estimated proportion of units of unknown eligibility that are actually eligible



Estimating Eligibility Rates: a review

- ✓ The Minimum and Maximum Allocation method (MMA)
- ✓ The Proportional Allocation method (CASRO)
- ✓ The American Association for Public Opinion Research (AAPOR) approach
- ✓ The Survival Analysis method (SAM)



The Minimum and Maximum Allocation method (MMA)

- Defines the lower and upper boundaries of the response rate: all units with unknown status are actually eligible (upper) or non-eligible (lower)
- So it is possible to define a range of response rates by setting:

$$\alpha_{MMA_{lower}} = 0$$
 $\alpha_{MMA_{lower}} = 1$



The Proportional Allocation method (CASRO)

- Proportion of eligible units amongst those whose eligibility is unknown = Proportion of eligible units amongst the eligibility known sample units
- CASRO formula for α is:

$$\alpha_{CASRO} = \frac{EI + EN}{EI + EN + NE}$$

where:

El Number of eligible interviews

EN Number of eligible non-interviews

NE Number of not eligible units



The American Association for Public Opinion Research (AAPOR) approach

- Estimation of the eligibility rate left to discretion of researchers
 - on the basis of the best available scientific information
 - the basis of the estimate must be explicitly stated and explained
 - if no information available, all units of unknown eligibility should be considered as eligible
- AAPOR formula for α is:

$$\alpha_{AAPOR} = 1$$



The Survival Analysis method (SAM)

- Estimates the eligibility rate by modeling the "time to resolution (death)" of each sampling units using survival analysis. It uses the additional information on the number of attempts until resolution (eligible or ineligible).
- Being resolved as eligible or ineligible is comparable to two different "causes of deaths".

$$\hat{R}_{\infty} = \frac{\hat{S}_{eligible}(0)}{\hat{S}_{eligible}(0) + \hat{S}_{ineligible}(0)}$$

$$\alpha_{SAM} = \frac{(\hat{R}_{\infty} \times n_{tot}) - n_{eligible}}{n_{unknown}}$$

where:

 $\hat{S}_{eligible}(0)$ survival function for resolving as eligible

 $\hat{S}_{ineligible}(0)$ survival function for resolving as not eligible

where:

 n_{tot} total sample size

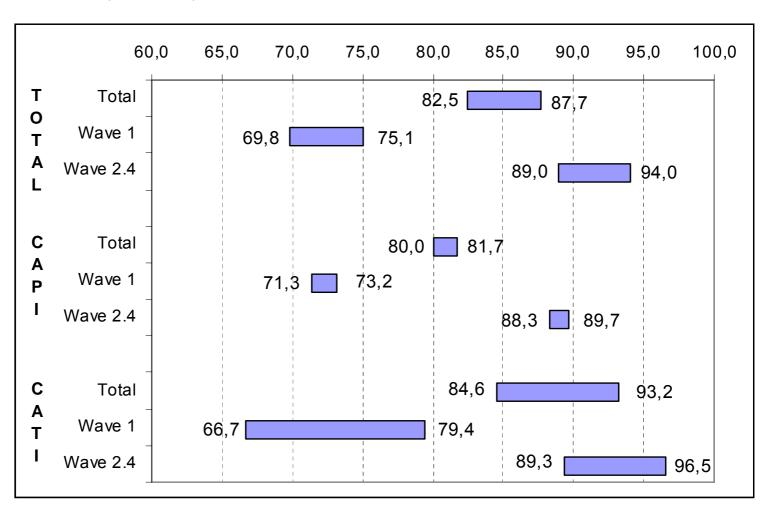
 $n_{eligible}$ number of eligible units

 $n_{unknown}$ number of units with unknown eligibility



An application from IT-LFS: main results

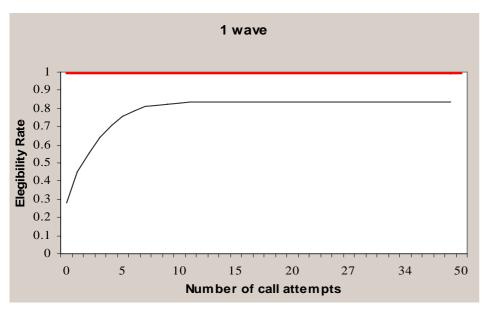
Ranges of the response rates according to MMA method in the IT LFS by survey mode and wave - 1st quarter 2011

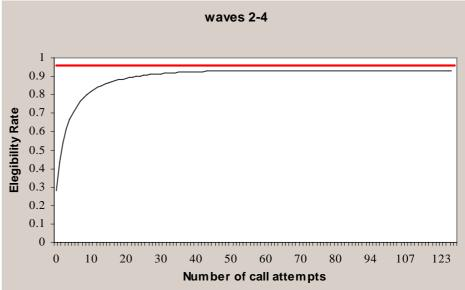




An application from IT-LFS: main results

Eligibility rate for CATI mode of the IT-LFS according to SAM method by wave and number of call attempts – 1st quarter 2011





The main result is that, insisting endlessly to contact the units, at the end they are almost all eligible



Estimated eligibility rates and response rates according to different methods in the IT CATI LFS – 1st quarter 2011

Eligibility rate (a)

0.9990

0.9959

0.9997

Total

Wave 1

Waves 2-4

 Lingishing rate (a)					response rate (rity)				
 MM A upper	CASRO	AAPOR	SAM	MMA lower	MMA upper	CASRO	AAPOR	SAM	

0.9990

0.9967

0.9996

84.558

66.728

93.210

79.439

89.313 96.545

There is no practical difference between the different methods



Posnonso rato (PD)

84.566

66.771

89.315

84.558

66.728

89.313

84.566

66.763

89.316

√ MMA method

advantage: comparability of the results

drawback: communication issues and the range of response rate

could be great

✓ CASRO method

advantage: easy to apply and it does not inflate the response

rate

drawback: the assumption that the units with uncertain eligibility have the attributes as the units with known eligibility may be too strong

✓ AAPOR approach

advantage: easy to apply

drawback: it inflates the response rate and the assumption of

considering all uncertain units as eligible may be strong



Conclusions

✓ SAM method

advantage: it estimates accurately the eligibility rate if we have large sample of units that are contacted more times drawback: its application to this problem is relatively new and it is a very complicated estimation method for the current practice

Under these conditions the CASRO method produces more similar results to the SAM method for the IT LFS

Moreover it seems the most appropriate one to estimate the eligibility rate in case there is evidence that α is less than 1





Thank you for your attention