

31 March 2022

Business Turnover Index (BTI). Base 2015 January 2022. Provisional data

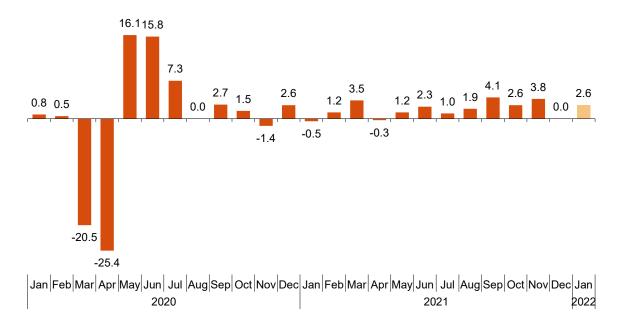
The monthly variation of the Business Turnover¹ stands at 2.6%, after seasonal and calendar adjustment

The annual rate stands at 26.6% in the seasonal and calendar adjusted series and at 29.7% in the original series

Monthly trend of Business Turnover

The monthly variation of the seasonally and calendar adjusted Business Turnover Index between the months of January and December of 2022 stood at 2.6%. This rate was 2.6 points higher than the previous month.

Business Turnover Index, Total. Seasonally and calendar adjusted Monthly rate. Percentage

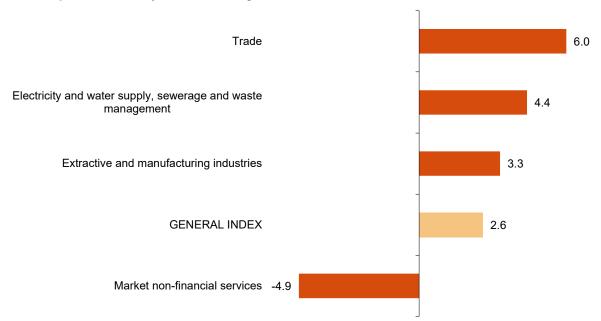


¹ As reflected in the methodology of this value index, the information is presented in current terms (nominal terms), this is, without adjusting the price variation effects.

Of the four analyzed sectors, only one showed negative monthly rates.

Trade showed the highest increase (6%). On the other hand *Market non-financial services* showed the only decrease (-4.9%).

Business Turnover Indices, Total and by sectors. Seasonally and calendar adjusted. January 2022. Monthly rate. Percentage

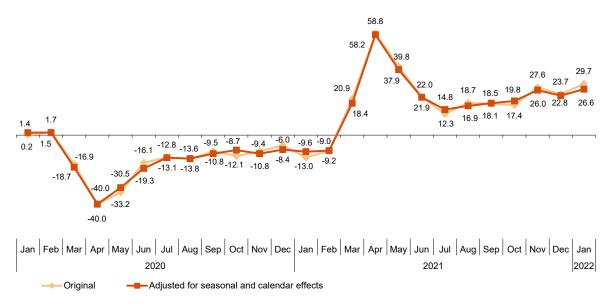


Annual trend of the Business Turnover

The Total Business Turnover Index, once adjusted for seasonal and calendar effects, showed a variation of 26.6% in January, as compared with the same month of the previous year. This rate was 3.8 points higher than the one registered in December.

The BTI original series registered an annual variation of 29.7%. This rate was six points higher than the one in December.

Business Turnover Index, Total. Seasonally and calendar adjusted. January 2022. Annual rates. Percentage



The seasonally and calendar adjusted indices showed positive annual rates in all the analysed sectors.

Business Turnover Index, Total and by sectors January 2022. Annual rates

	Unadjusted	Seasonally and	
	index calendar adjusted		
	Annual rate (%)	Annual rate (%)	
TOTAL INDEX	29.7	26.6	
Extractive and manufacturing industries	22.3	18.5	
Electricity and water supply, sewerage and waste management	97.4	104.6	
Trade	24.4	22.4	
Market non-financial services	24.5	22.7	

Revisions and data update

On the press release day, INE has updated BTI data series corresponding to the last 13 months. In the case of calendar adjusted and seasonally and calendar adjusted series, according to INE standard, the series are revised since its beginning. The results are available at INEBase.

Methodological note

The Business Turnover Index (BTI) is a short-term synthesis statistical operation aiming at obtaining an indicator to measure the short-term evolution of turnover, as a whole, for non-financial economic sectors: *Extractive and manufacturing industries*, *Electrical energy and water*, *Trade* and *Non-financial services*.

Survey Type: ongoing monthly.

Base year: 2015.

Population scope: the business turnover Index provides a comprehensive and weighted measure of the business turnover for the economic sectors *Extractive and manufacturing industries*, the *Supplying of electricity and water*, *Treatment and management of waste*, *Trade and Non-financial market Services*.

Geographical scope: the whole country.

Results reference period: calendar month.

Information sources: it is compiled using information from three statistical operations carried out by INE: Industry turnover indices (ITI), service sector activity indicators (SSAI) and retail trade indices (RTI). In addition, existing information from administrative registers is utilized: sales declared by large companies in their VAT returns in the sector not covered by the surveys previously mentioned.

Further information is available in the methodology:

http://www.ine.es/dyngs/INEbase/en/operacion.htm?c=Estadistica C&cid=1254736176958&menu=metodologia&idp=1254735576715

And in the standardized methodological report:

http://www.ine.es/dynt3/metadatos/en/RespuestaDatos.html?oe=30083

INE's statistics are produced according to the European Statistics Code of Practice, that underlies the politicy and strategy of the institution quality. For further information, take a look at the section Quality at INE and Code of Practice at INE Website.

For further information see INEbase: www.ine.es/en/ Twitter: @es_ine

All press releases at: www.ine.es/en/prensa/prensa_en.htm

Press office: Telephone numbers: (+34) 91 583 93 63 /94 08 – gprensa@ine.es Information Area: Telephone number: (+34) 91 583 91 00 – www.ine.es/infoine/?L=1

Business Turnover Indices. Base 2015 January 2022

Provisional data

1. Business Turnover Indices, Total and by sectors Seasonally and calendar adjusted

	Index	Rate (%)		
		Monthly	Annual	Year-to-date average
TOTAL INDEX	136.7	2.6	26.6	26.6
Extractive and manufacturing industries	130.9	3.3	18.5	18.5
Electricity and water supply, sewerage and waste management	213.1	4.4	104.6	104.6
Trade	139.3	6.0	22.4	22.4
Market non-financial services	119.6	-4.9	22.7	22.7

2. Business Turnover Indices, Total and by sectors Calendar adjusted

	Index	Rate (%)	
		Annual	Year-to-date
			average
TOTAL INDEX	128,2	27,1	27,1
Extractive and manufacturing industries	119,3	18,6	18,6
Electricity and water supply, sewerage and waste management	228,0	93,6	93,6
Trade	128,3	22,4	22,4
Market non-financial services	108,0	23,6	23,6

3. Business Turnover Indices, Total and by sectors Unadjusted

	Index	Index Rate (%)		Effect
		Annual	Year-to-date average	Annual
TOTAL INDEX	126.5	29.7	29.7	
Extractive and manufacturing industries	116.9	22.3	22.3	6.301
Electricity and water supply, sewerage and waste management	226.7	97.4	97.4	7.868
Trade	126.9	24.4	24.4	10.679
Market non-financial services	107.5	24.5	24.5	4.865