

Press Release

27 May 2019

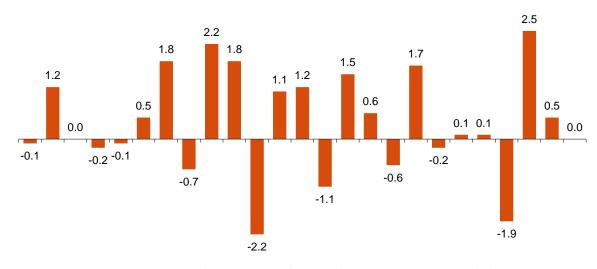
Business Turnover Index (BTI). Base 2015 March 2019. Provisional data

The monthly variation of the Business Turnover¹ stands at 0.0%, after seasonal and calendar adjustment

The annual rate stands at 3.2% in the seasonal and calendar adjusted series and at 3.9% in the original series

Monthly trend of Business Turnover

The variation rate of the seasonally and calendar adjusted Business Turnover Index between the months of March and February of 2019 stood at 0.0%. This rate was five tenths lower than the previous month.



Business Turnover Index, Total. Seasonally and calendar adjusted

Monthly rate. Percentage

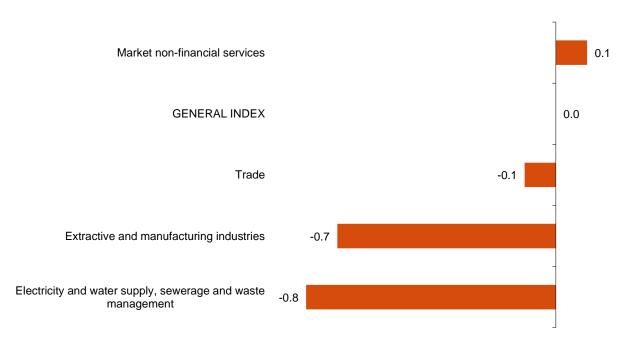
Mar Apr May Jun Jul Aug Sep Oct Nov Dec Jan Feb Mar Apr May Jun Jul Aug Sep Oct Nov Dec Jan Feb Mar 2017 2018 2019

¹ As reflected in the methodology of this value index, the information is presented in current terms (nominal terms), this is, without adjusting the price variation effects.



Of the four analyzed sectors, only *Market non-financial services* showed positive monthly rates (0.1%). On the other hand *Electricity and water supply, sewerage and waste management* showed the highest decrease (-0.8%).

Business Turnover Indices, Total and by sectors. Seasonally and calendar adjusted. March 2019. Monthly rate. Percentage



Annual trend of the Business Turnover

Press

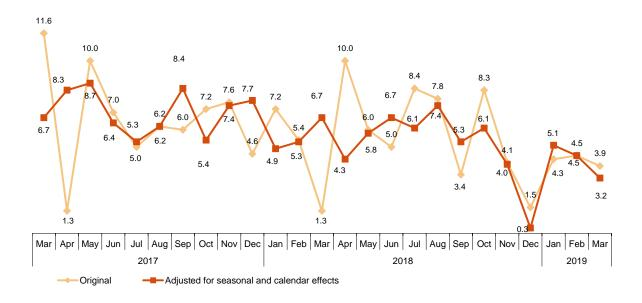
Dolean

The Total Business Turnover Index, once adjusted for seasonal and calendar effects, showed a variation of 3.2% in March, as compared with the same month of the previous year. This rate was 1.3 points lower than the one registered in February.

The BTI original series registered an annual variation of 3.9%. This rate was six tenths lower than the one in February.

Business Turnover Index, Total. Seasonally and calendar adjusted.

March 2019. Annual rates. Percentage



The seasonally and calendar adjusted indices showed positive annual rates in all the analysed sectors.

Business Turnover Index, Total and by sectors

March 2019. Annual rates

	Unadjusted index	Seasonally and calendar adjusted	
	Annual rate (%)	Annual rate (%)	
TOTAL INDEX	3.9		3.2
Extractive and manufacturing industries	3.5		1.4
Electricity and water supply, sewerage and waste management	-2.1		1.4
Trade	3.9		3.1
Market non-financial services	6.3		5.9

Revisions and data update

Press Release

On the press release day, INE has updated BTI data series corresponding to the last 13 months. In the case of calendar adjusted and seasonally and calendar adjusted series, according to INE standard, the series are revised since its beginning. The results are available at INEBase.

Methodological note

The Business Turnover Index (BTI) is a short-term synthesis statistical operation aiming at obtaining an indicator to measure the short-term evolution of turnover, as a whole, for non-financial economic sectors: *Extractive and manufacturing industries*, *Electrical energy and water*, *Trade* and *Non-financial services*.

Survey Type: ongoing monthly.

Base year: 2015.

Population scope: the business turnover Index provides a comprehensive and weighted measure of the business turnover for the economic sectors *Extractive and manufacturing industries*, the *Supplying of electricity and water*, *Treatment and management of waste*, *Trade and Non-financial market Services*.

Geographical scope: the whole country.

Results reference period: calendar month.

Information sources: it is compiled using information from three statistical operations carried out by INE: Industry turnover indices (ITI), service sector activity indicators (SSAI) and retail trade indices (RTI). In addition, existing information from administrative registers is utilized: sales declared by large companies in their VAT returns in the sector not covered by the surveys previously mentioned.

Further information is available in the methodology:

http://www.ine.es/dyngs/INEbase/en/operacion.htm?c=Estadistica_C&cid=1254736176958& menu=metodologia&idp=1254735576715

And in the standardized methodological report:

http://www.ine.es/dynt3/metadatos/en/RespuestaDatos.html?oe=30083

For further information see INEbase: www.ine.es/en/ Twitter: @es_ine All press releases at: www.ine.es/en/prensa/prensa_en.htm

Press office: Telephone numbers: (+34) 91 583 93 63 /94 08 – gprensa@ine.es

Information Area: Telephone number: (+34) 91 583 91 00 - www.ine.es/infoine/?L=1

Business Turnover Indices. Base 2015 March 2019

Provisional data

1. Business Turnover Indices, Total and by sectors Seasonally and calendar adjusted

	Index	Rate (%)		
		Monthly	Annual	Year-to-date average
TOTAL INDEX	118.5	0.0	3.2	4.3
Extractive and manufacturing industries	114.3	-0.7	1.4	2.2
Electricity and water supply, sewerage and waste management	105.6	-0.8	1.4	6.3
Trade	120.7	-0.1	3.1	4.2
Market non-financial services	122.9	0.1	5.9	6.5

2. Business Turnover Indices, Total and by sectors Calendar adjusted

	Index	Rate (%)		
		Annual	Year-to-date	
			average	
TOTAL INDEX	120.9	3.0	4.2	
Extractive and manufacturing industries	121.5	1.3	2.1	
Electricity and water supply, sewerage and waste management	91.9	-1.4	-0.1	
Trade	123.3	2.9	4.2	
Market non-financial services	120.5	5.8	6.7	

3. Business Turnover Indices, Total and by sectors Unadjusted

	Index	Rate (%)		Effect	
		Annual	Year-to-date average	Annual	
TOTAL INDEX	119.3	3.9	4.2		
Extractive and manufacturing industries	119.3	3.5	2.5	1.005	
Electricity and water supply, sewerage and waste management	98.9	-2.1	3.7	-0.120	
Trade	122.2	3.9	4.2	1.639	
Market non-financial services	120.0	6.3	6.7	1.390	