

Reference year: 2018

## **15,495 million m<sup>3</sup>** of water were distributed to Spanish agricultural holdings.

**Distribution of water by type of crop (%)** 

Herbaceous







Fruit trees **16.7%** 



Potatoes and vegetables 11.1%



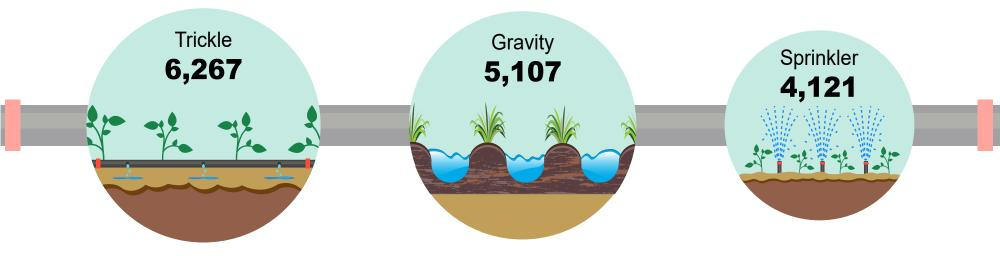
Olive grove and vineyard 7.7%



Other 9.9%



## **Irrigation techniques** (million m<sup>3</sup>)



Source: Statistics on water usage. Survey of water use in the agricultural sector. INE - Spain

July 2020

